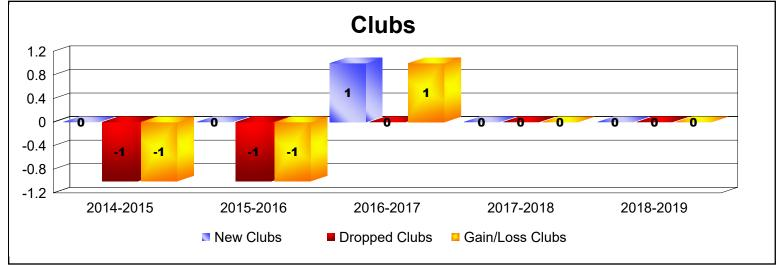
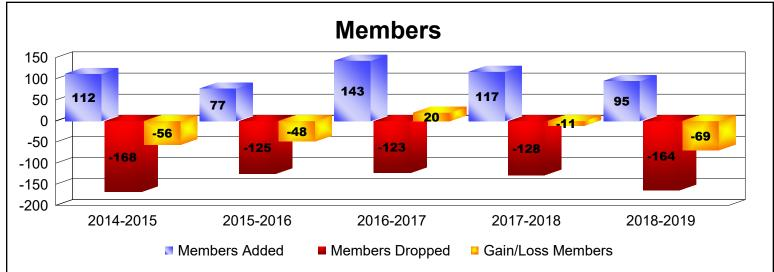
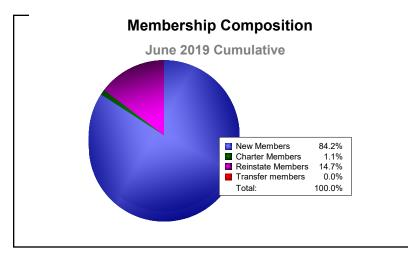
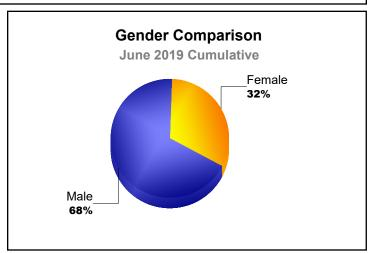
District 6 NE As of June 2019 Cumulative

Year	New Clubs	Dropped Clubs	Gain/ Loss Clubs	New Members	Charter Members	Reinstate Members	Transfer Members	Total Member Added	Total Members Dropped	Gain/ Loss Members
2014-2015	0	-1	-1	99	1	3	9	112	-168	-56
2015-2016	0	-1	-1	68	0	6	3	77	-125	-48
2016-2017	1	0	1	105	21	5	12	143	-123	20
2017-2018	0	0	0	100	0	14	3	117	-128	-11
2018-2019	0	0	0	80	1	14	0	95	-164	-69
Average	0	0	0	90	5	8	5	109	-142	-33









MBR0065 Page 1 of 1 10/23/2019 1:29:22PM